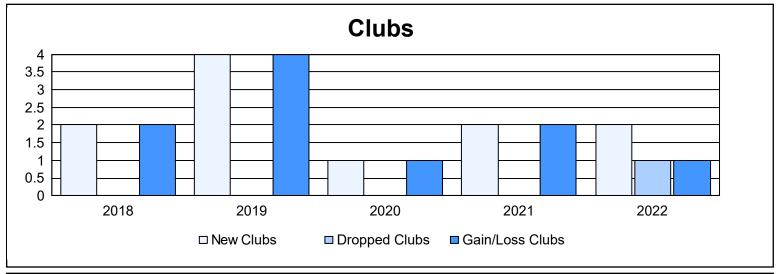
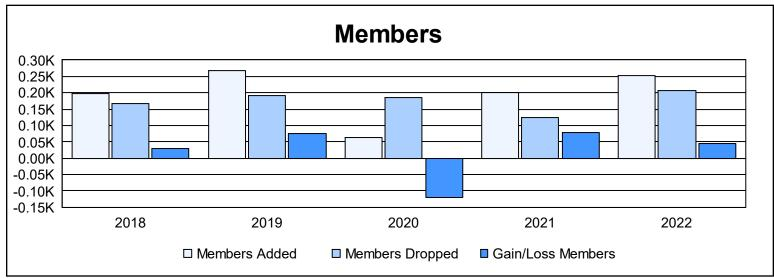
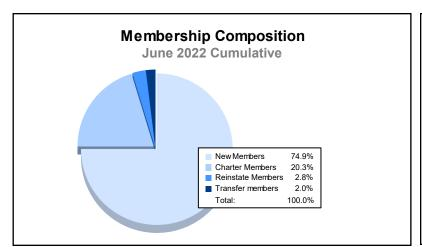
District J 3

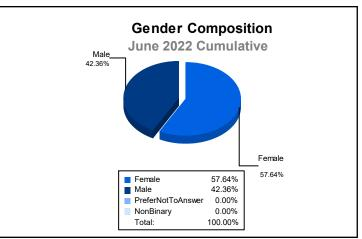
As of June 2022 Cumulative

Year	New Clubs	Dropped Clubs	Gain/ Loss Clubs	New Members	Charter Members	Reinstate Members	Transfer Members	Total Member Added	Total Members Dropped	Gain/ Loss Members
2017-2018	2	0	2	134	46	5	13	198	167	31
2018-2019	4	0	4	144	113	1	9	267	191	76
2019-2020	1	0	1	47	8	5	4	64	184	-120
2020-2021	2	0	2	153	34	9	6	202	124	78
2021-2022	2	1	1	188	51	7	5	251	207	44
Average	2	0	2	133	50	5	7	196	175	22









MBR0065 Page 2 of 2 6/8/2023 7:57:02AM